Financial results Q1 2016

Reinhard Loose, CFO

May 12, 2016



- Highlights Q1 2016
- Key financial figures Q1 2016
- Consultants and clients
- Outlook and summary
- Questions & Answers



Highlights Q1 2016

- Total revenue up 17.2 percent to €152.4 million
- Operating EBIT at €8.8 million (Q1 2015: €7.0 million)
- New offer at DOMCURA is displaying pleasing development
- Efficiency measures are proceeding according to plan
- Positive early indicators for further revenue development

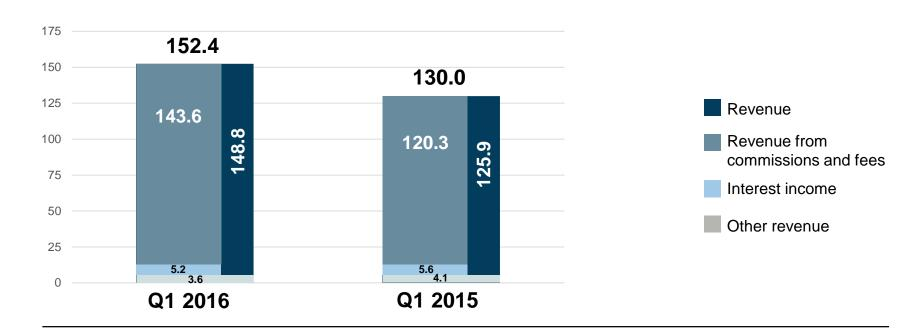


- Highlights Q1 2016
- Key financial figures Q1 2016
- Consultants and clients
- Outlook and summary
- Questions & Answers

Q1: Total revenue rises to €152.4 million

Total revenue Q1

[in € million]



In non-life business MLP is benefiting from the acquisition of DOMCURA

Revenue

[in € million]

	Q1 2016	Q1 2015	Δ in %
Old-age provision	36.2	42.0	-14
Wealth management	38.9	40.7	-4
Health insurance	11.8	11.8	0
Non-life insurance	50.7	20.1	>100
Loans and mortgages*	3.6	3.2	13
Other commissions and fees	2.4	2.5	-4
Interest income	5.2	5.6	-6

Q1/2015:

 Revenue old-age provision in Q1/2015 positively influenced by a one-time effect

Q1/2016:

Revenue contribution
DOMCURA of around € 30.5
million

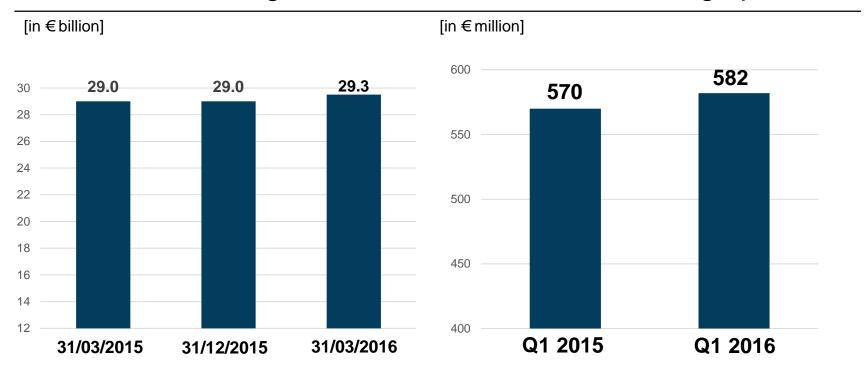


^{*}excluding MLP Hyp

Assets under Management €29.3 billion

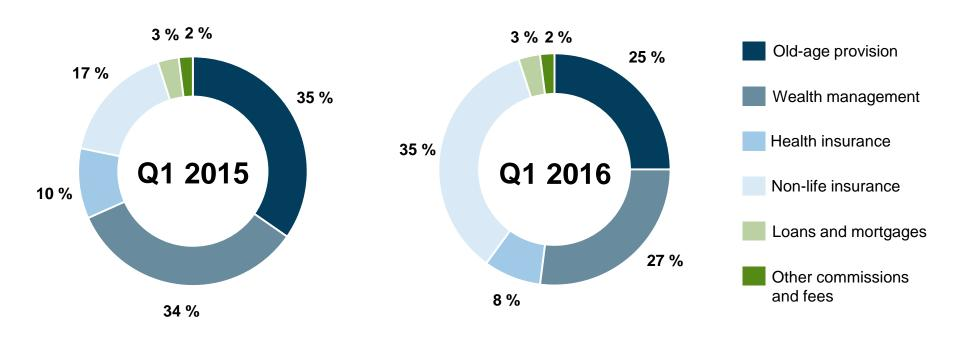
Assets under Management

Premium sum: old-age provision



Further broadened revenue mix

Revenue from commissions and fees Q1 2016: € 143.6 million (€ 120.3 million)



Q1: Operating EBIT at €8.8 million

Income statement

[in Mio. Euro]	Q1 2016	Q1 2015
Total revenue	152.4	130.0
Operating EBIT*	8.8	7.0
EBIT	8.7	7.0
Finance cost	-0.1	-0.2
EBT	8.6	6.9
Taxes	-2,4	-1,6
Group net profit	6,2	5.2
EPS in € (diluted/undiluted)	0,06	0.05

Q1/2016:

• One-off expenses within the scope of the efficiency measures: € 0.1 million

^{*}before one-off exceptional costs

Core capital ratio: 13.5 percent

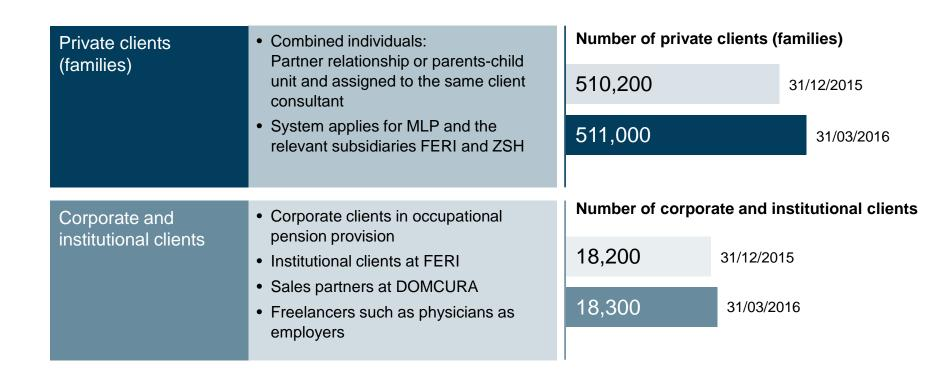
[in € million]			
	31/03/2016	31/12/2015	
Intangible assets	173.9	174,5	
Financial investments	158.8	147.9	Equity ratio: 21.6%
Cash and cash equivalents	133.4	77.5	• Core capital ratio: 13.5%
Other receivables and other assets	94.1	112.5	
			-
Shareholders' equity	387.9	385.8	
Equity ratio	21.6%	22.0%	
Other liabilities	163.0	140.2	
Total	1,799.2	1,752.7	

- Highlights Q1 2016
- Key financial figures Q1 2016
- Consultants and clients
- Outlook and summary
- Questions & Answers



MLP serves 511,000 private and 18,300 corporate clients

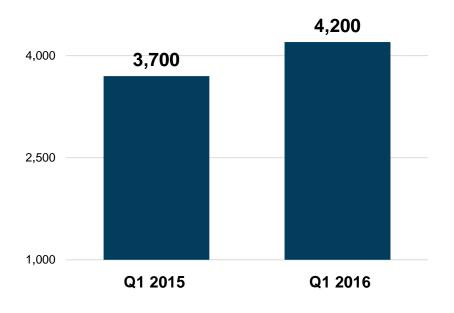
Client base: family clients / corporate and institutional clients

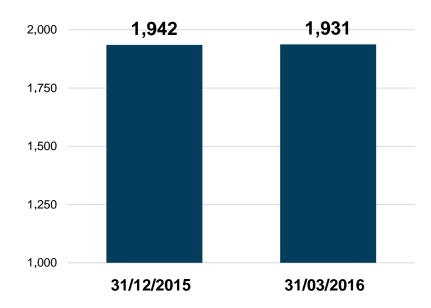


MLP attracts 4,200 new private clients

Gross number of new clients (families)

Consultants





- Highlights Q1 2016
- Key financial figures Q1 2016
- Consultants and clients
- Outlook and summary
- Questions & Answers



Outlook confirmed

Qualitative assessment of the development of sales revenues

	2016	2017
Revenue from old-age provision	0	0
Revenue from health insurance	+	0
Revenue from wealth management	+	+
Revenue from non-life insurance	++	+

very positive: ++, positive: +, neutral: 0, negative: -, very negative: -- (in each case compared to the previous year)

- Costs will once again be significantly reduced in the financial year 2017 and subsequent years (positive EBIT effect of around EUR 15 million compared to 2015).
- As announced, this will incur one-off expenses of approximately EUR 15 million in the financial year 2016.
- → As of 2017, MLP anticipates a significant increase in EBIT over 2015



Summary

- Sales revenue and earnings up in Q1
- Market environment remains difficult discussion on statutory pension and Riester contributing to further uncertainty among consumers
- Efficiency measures launched on schedule
- Forecast confirmed: As of the financial year 2017, MLP anticipates a significant increase in EBIT over 2015



- Highlights Q1 2016
- Key financial figures Q1 2016
- Consultants and clients
- Outlook and summary
- Questions & Answers



Contact

MLP Corporate Communications Alte Heerstr. 40 69168 Wiesloch Deutschland

- Frank Heinemann, Head of External Communications
- Andreas Herzog, Head of Investor Relations and Financial Communications

Tel.: +49 (0) 6222 308 8320 Fax: +49 (0) 6222 308 1131

investorrelations@mlp.de www.mlp-ag.de

